

Tudor Grange Academy Solihull

Year 10 Parents' Information Evening Tuesday 3rd October 2023

How best to support your child in Year 10

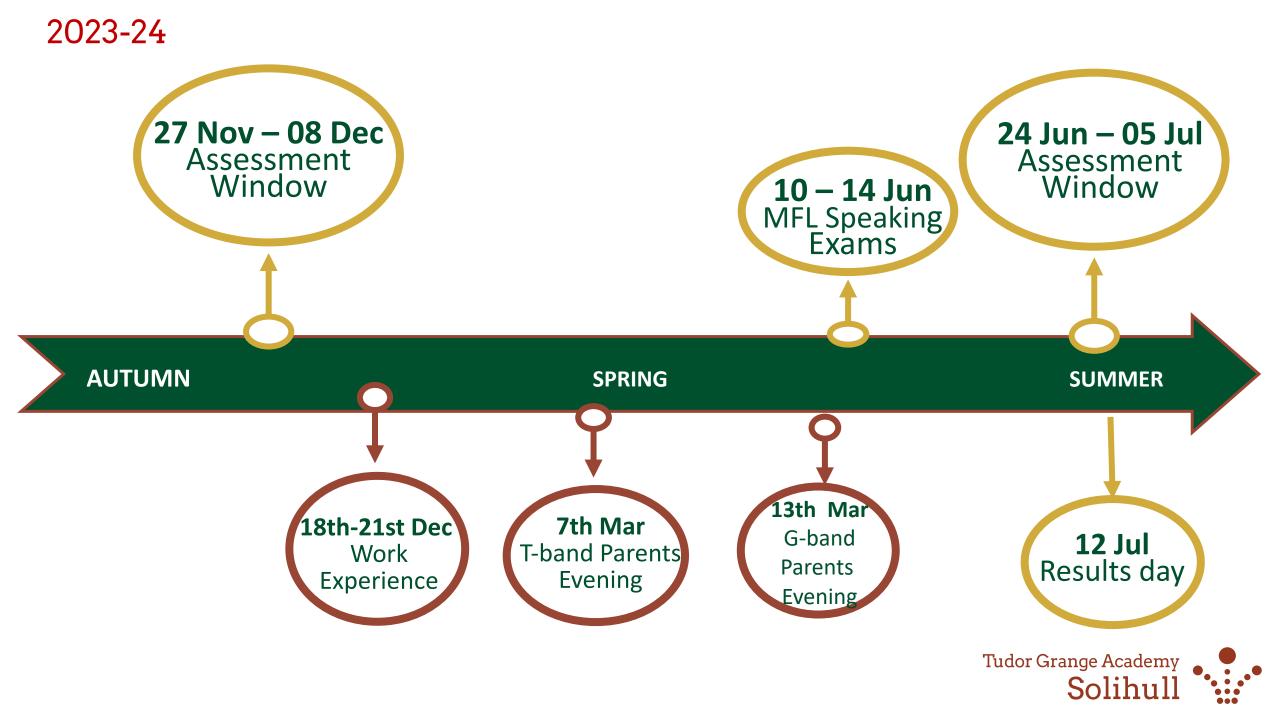
Tudor Grange Academy y Q Solihull ABOUT PARENTS CURRICULUM STUDENTS SIXTH FORM DATES NEWS LETTINGS CONTACT Examinations ework and Information Evenings Students > Remote Learning Guidance Information Evenings (Sti ₽ Year 11 Parents Information Evening 28.03.2023 Students ₽ Year 11 Parents Information Evening 20.09.2022 Examinations Homework and Reading DOWNLOAD: Year 11 Key Dates 2022-23 Information Evenings

Look for Year 10 information on this tab



How best to support your child in Year 10

- Year timeline with key dates
- Support across the curriculum
- Academic
- Well-being
- Attendance
- Information about English, Maths, Science and MFL
- Work Experience





ATTEND TODAY



ACHIEVE TOMORROW



EVERY SCHOOL DAY COUNTS



EVERY MINUTE COUNTS

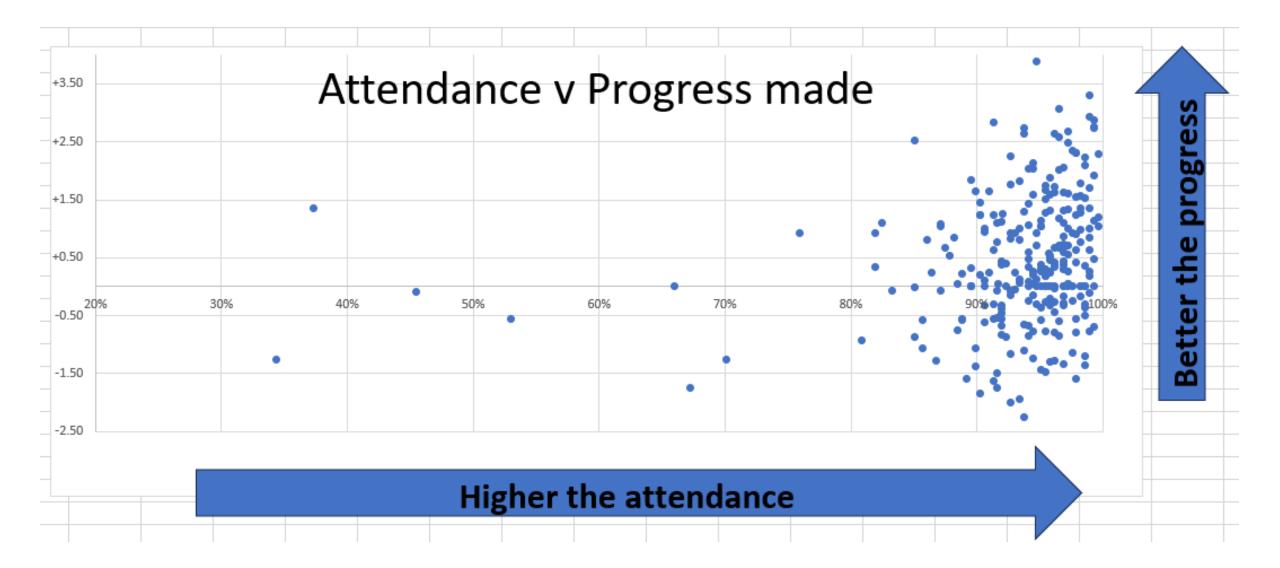
LATENESS = LOST LEARNING

(Figures below are calculated over a school year)

5 minutes late each day	3 days lost!
10 minutes late each day	6.5 days lost!
15 minutes late each day	10 days lost!
20 minutes late each day	13 days lost!
30 minutes late each day	19 days lost!

BE AT THE CLASSROOM ON TIME AND READY TO LEARN!





KEY STAFF MEMBERS ACROSS THE COLLEGE STRUCTURE



Support @ Tudor Grange





NEED SOME SUPPORT?

List of external support contacts are found in planners


Produced in collaboration with TGAS Mental Health Ambassadors





Tudor Grange Academy **Solihull**

GCSE English Language & Literature




Qualifications in the English Department


In your English lessons, your children will be working towards two different GCSEs.

ENGLISH LITERATURE

ENGLISH LANGUAGE

If your child is working in their **BLUE** exercise books then they are working towards Literature. If they are working in **YELLOW** exercise books then they are working towards Language.








Qualification Summary

LITERATURE GCSE Paper One Paper Two 1 hour 45 minutes • 2 hours and 15 minutes ۲ • 40% of total marks 60% of total marks ۲ 2 sections \bullet 3 sections ulletSame approach for both sections – extract to analyse and reference to whole text LANGUAGE GCSE Paper One Paper Two 1 hour and 45 minutes 1 hour and 45 minutes • Section A - 40 marks for reading Section A - 40 marks for reading ۲ (25%), 4 Qs (25%), 4 Qs Section B - 40 marks for writing Section B - 40 marks for writing ullet(25%), 1 Q (25%), 1 Q



Year 10 Assessment Overview

	LITERATURE	LANGUAGE	
Autumn 1	Jekyll and Hyde Jekyll – Assessment	N/A	
Autumn 2	N/A	Language Paper 1 – Section A - Assessment	
Spring 1	Macbeth Macbeth – Assessment	N/A	
Spring 2	N/A	Full Language Paper 1	
Summer 1	Poetry – unseen and Power and Conflict Anthology		
Summer 2	Literature Trial Exam - Poetry	N/A	



Key Strategies for Success

NOTES

- Exercise books will be a revision guide
- Text booklets to help organisation and prioritising information
- Regular practice assessments and trial exams for all units

INTERLEAVING / REVISITING TEXTS

- Keep coming back to texts so students have to revise and remember. This strengthens memory.
- Switching topics frequently (interleaving) is proven through various studies and data to increase long-term retention



Key Strategies for Success

FEEDBACK

- Students get regular detailed feedback during and following assessments
- DIRT work respond to targets and next steps in order to improve.
- Empower students to take ownership of their own assessment with peer and self assessment

REVISION


- 4-5 month period in Year 11 built into the courses.
- Teachers offer optional revision study supports particularly in Year 11
- Published revision guides and set texts can be bought through ParentPay.
- Dept. has produced revision guides and resources knowledge organisers for Lit texts (Macbeth, Jekyll....)



Key Strategies for Success

ENGAGEMENT WITH THE MOODLE


GCSE resources are constantly being added to the Moodle – use normal school email and account password to access.






How can you help?

- Encourage to keep exercise book neat
 - IT WILL BECOME A REVISION GUIDE
 - GLUE STICKS AND HIGHLIGHTERS ARE USEFUL
- Read the texts with your child and talk to them about it
 - DR JEKYLL AND MR HYDE, MACBETH, AN INSPECTOR CALLS, POWER AND CONFLICT POETRY
- Use GCSE Bitesize to revise taught material
- YouTube channels are useful EG Stacey Reay for AQA Poetry and Mr Bruff
- Revision guides on sale via ParentPay
- CGP and other brands of revision guide/work book are available from other book shops
- Build confidence and resilience





Practice Exam Papers

ack contents: wo full sets of GCSE practice papers inswer book with mark scheme and hir



Tiers of Entry: Maths Science MFL

Subjects with tiered entry

Parents are advised that Maths, MFL and Science have tiers of entry for GCSE. HIGHER TIER: Grades 9 – 4 FOUNDATION TIER: Grades 5 – 1

- Decisions about which tier each student will sit are made based on assessments throughout the course.
- Tiers of entry are reviewed up the point at which the final entries are made to the examination boards in the spring of Year 11.
- Performance in any assessments and trial exams will be used to inform tier decisions for any subsequent rounds of assessment.
- Departments will look at achievement across these trial exams when making their final decisions.

GCSE Modern Foreign Language

Tudor Grange Academy **Solihull**





Μ	FL	

KS4 overview

- AQA GCSE in French, German or Spanish
- Students sit one exam in each of the four skills (listening, speaking, reading and writing). Each exam is worth 25% of the final GCSE grade.
- The topics are split into three themes:
 - **Theme** 1: family and friends, free time and technology, customs and festivals
 - Theme 2: home, time and region, social and global issues, travel and tourism
 - Theme 3: My studies, education post 16, jobs and careers



MFL

Y10 specifics

Aut 1	Aut 2	Spr 1	Spr 2	Sum
Family	Customs and festivals	Home, town and region	School	Travel and tourism
School	Family	Customs and festivals	Home, town and region	Free time and technology
Travel and tourism	School	Family	Customs and festivals	Free time and technology



MFL

Y10 assessments

There are two main assessment points in Y10.

Autumn 2:

- Listening, reading and translation
- Speaking (photo card)

Summer 2: these exams will be tiered (foundation or higher)

- Listening, reading and translation
- ➤ Writing
- Speaking exam (falls outside of the main exam window)



MFL

Study skills

Revision for MFL

- using resources from the blue reference book and red exercise book
- Students all have access to ActiveLearn to practise listening and reading questions which match the topics studied in school. Username and password details are in their red exercise books.
- Students should be using quizlet to learn vocabulary weekly. Teachers are monitoring engagement with this platform.
- Little and often is a good approach. Frequent short bursts of learning using a variety of methods works best for most students.
- Revision must cover all of the four skills areas and topics covered within the course.
- Practice papers (revision guides): available via parent pay for foundation and higher tier (£6.00)



Tudor Grange Academy
Solihull

GCSE Mathematics



GCSE Mathematics: Edexcel 1MA1

There are 3 papers:

- Paper 1 (Non-Calculator)
- Paper 2 (Calculator)
- Paper 3 (Calculator)


 Each paper is 1 hour and 30 minutes long
 Each paper has 80 marks

- The qualification is graded on a scale from 9 to 1 using the <u>total mark</u> across all three papers where 9 is the highest grade
- Foundation tier: grades 1 to 5
- Higher tier: grades 4 to 9

Half Term	Торіс
Autumn 1	Indices and Expressions
Autumn 2	Statistics
Spring 1	Equations and Graphs
Spring 2	Geometry and Loci
Summer 1	Direct and Inverse Proportion
Summer 2	FDP and Probability

Year 10 Topics


These topics will be assessed with a short formative assessment at the end of each half term.



Internal assessments – Autumn term

- Paper 1 Non-calculator Monday 27th November
 Paper 2 Calculator Thursday 30th November
 - These assessments will take place during lesson time and will be 60 minutes in duration
- There will be a full set of papers in the summer term, which will be sat in exam venues.





Practice makes perfect

The best way to revise for maths is by doing lots and lots of questions. The revision tactics that are used for other subjects like taking notes or drawing mind maps are a good start point, but not adequate alone for maths.

Little and often – starting now will mean there isn't so much pressure next year when the GCSE exams begin.



Key websites

www.drfrostmaths.com

- A vast number of questions to use for practice username: 20 followed by the surname and first initial @solihull.tgacademy.org.uk
- i.e. 20BloggsJ@solihull.tgacademy.org.uk password: maths (unless changed by the student – these can be reset by class teachers)

www.corbettmaths.com

A vast number of questions and videos for each subject. Questions are split into textbook exercise (more fluency based) and practice questions (exam style)





Tudor Grange Academy **Solihull**

GCSE Science



Science pathways

>AQA Combined Science trilogy

≻75 minute exams

AQA Separate science (Biology, Chemistry, Physics)
 105 minute exams

≻6 examinations (2 for each science)




AQA science trilogy - setting

Students in mixed ability grouping

Separate Science = 12 hours
 Combined / Trilogy Science = 8 hours

>All students are taught higher tier content


➢Grouping will be altered to support progress for Y11



How to revise Science:

Students must be able to:

- ➢ Recall facts and content
- >Explain content in detail to show understanding
- > Apply facts to new content examples
- ➢ Recall and use equations
- Deal with data and figures




Required Practicals

- Compulsory practicals carried out during lesson time that link to content
 - ≥21 in Trilogy
 - ➤ 30 in Separate science

Methodology and principles are assessed in the examination

- >Important to revise practical work AND content
- Resources provided in lessons to support students in this area



Support from the science department

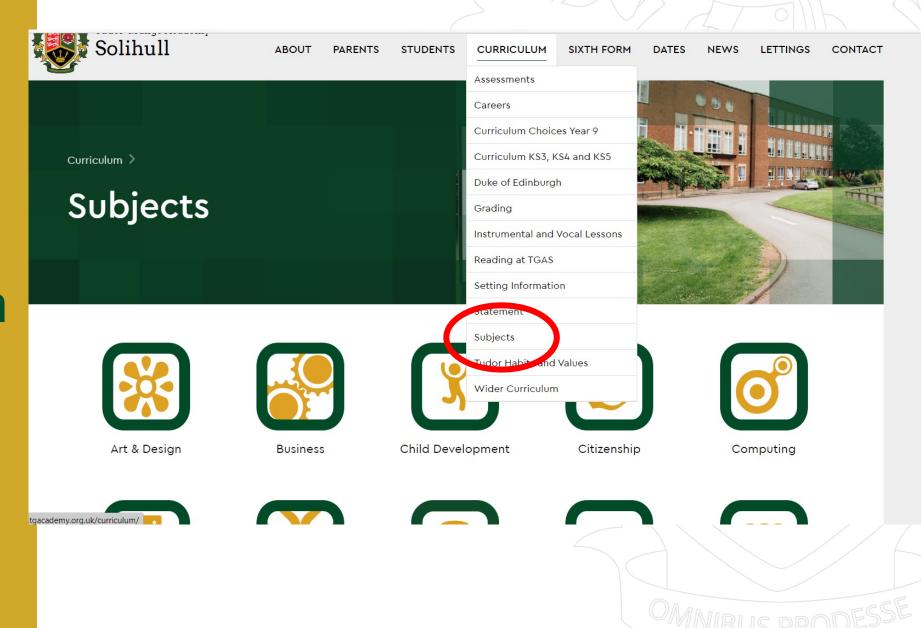
Students will be completing weekly question booklets to master their exam technique as part of their homework.

Science Y10 Revision Padlet





Finding information about different subject areas





Finding information about different subject areas

Year 10 Units of Study

Year 10 Learning Journey – Autumn 1

Year 10 Learning Journey – Autumn 2

Year 10 Learning Journey - Spring 1 & 2


Year 10 Learning Journey – Summer 1 & 2


- Natural Hazards
- Urban Issues and Challenges
- The Living World
- Fieldwork

Year 11 Units of Study

Year 11 Learning Journey – Autumn 1 & 2

Year 11 Learning Journey – Spring 1





Finding information about different subject areas

LEAR JOURI JOURI Flat Paci Year 10 Autum

You will experience yo This project is intende final idea using variou previous projects and gives you an opportun more complex product aesthetics and functio

LEARNIN JOURNE

Year 10 Autumn Half 1

During this topic, you will focus of structure of the earth's **crust** and 8 **'Risky World'** topic by looking at accompany them. You will also re country generally improves the qu to cope with tectonic hazards by a Haiti (the poorest country in Latir

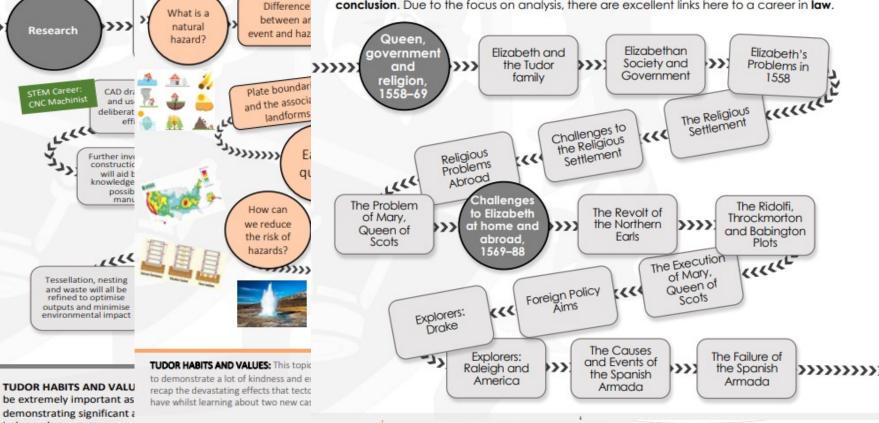
LEARNING



Year 10: Early Elizabethan England, 1558-88 Autumn Term

You are going to develop your understanding of the **problems** that faced Elizabeth when she became Queen and how she attempted to **strengthen** her position as a **vulnerable** ruler in a **patriarchal** society. You will investigate Tudor **society** and **government**, as well as England's fragile **relationships** with **other countries** at this time. You will use this knowledge to develop your understanding of concepts from Key Stage Three (such as **power**, **conflict** by and **rebellion**) but also strengthen your understanding of **legitimacy** and **authority**.

You're going to use this knowledge to develop skills we have encountered at Key Stage Three; **describing**, **explaining** and sustained **analysis** before reaching a substantiated **conclusion**. Due to the focus on analysis, there are excellent links here to a career in **law**.





How do l know how my child is progressing?

Progress to Target

Projected Grade vs Target Grade

		Autumn 1	Term (TA1)	Summer Term (TA2)		
Subject	GCSE Target	Projected Grade	Progress to Target	Projected Grade	Progress to Target	
English Language	7	6	Near	6	Near	
English Literature	7	6	Near	6	Near	
Maths	5	5	On	5	On	
Biology	7	7	Above	7	On	
Chemistry	7	7	Above	7	On	
Physics	6	6	On	6	Near	
History	8	5	Below	7	Near	
French	7	4	Below	5	Below	
Music	7	7	On	7	On	
Psychology	7	9	Above	7	On	

Subject	Target Grade	Trial Exam Result
English Language	7	6
English Literature	17 1	5
Maths	54	4 2 2
Biology	7 0 0	6
Chemistry	7	6
Physics	6	5
French	22	3
History	8	5
Music	LT V W	GG A PAN
Psychology	7 ((8

THE PLANNER

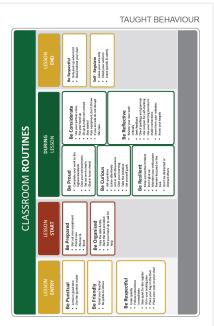
What has your child received merits for recently? Can they give you any examples?






THE PLANNER

Has your child received any reminders that you should discuss? Use the colour routines pages in the centre to support your discussion.








ASSESSMENTS

How is your child doing in their assessments? Do they understand the feedback they've been given?

Can they explain to you their next steps?

We have a three step process for assessments

- The student completes the work 1.
- The teacher marks and gives feedback in **GREEN PEN**
- 3. The student responds to the feedback in RED PEN



Sample - unithat work be nutting

have net all

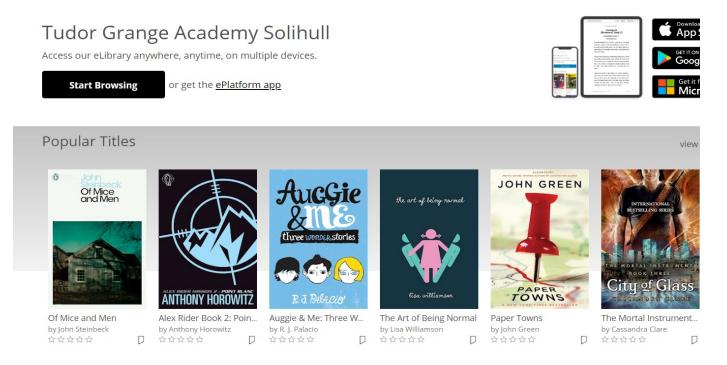
EBI: please

Find a definition of "Anomice"

mark ya following improvements and the

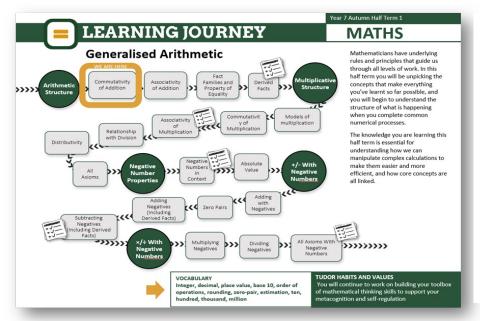
READING

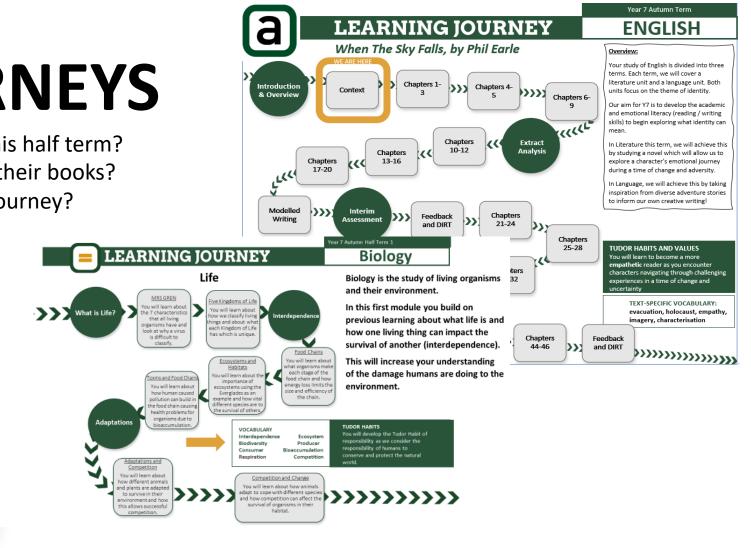
- Discuss what your child is covering in 'Read, Register, Respond' form time activities
- Talk about books, encourage reading for pleasure and model reading at home
- Encourage use of the TGAS digital library
- Provide access to a range of reading material both fiction and non-fiction
- Praise positive reading habits



LEARNING JOURNEYS

Talk to your child about what they are learning this half term? Can you identify the lessons from the journey in their books? Can they bring it to life to you and narrate their journey?





HOMEWORK

Make sure you've installed the 'Satchel One' app Speak to your child about how they organise their homework

Check their books to look at the quality of the work they are producing.

Satchel One MIS meets learning platform

Build your school's bespoke software, choosing from award-winning classroom management apps and MIS features from next academic year. Satchel One gives your school better control over everything you need.

Show My Homewo	ork Seating	g Be	haviour	Detentions	; Tim	netables	Attenc	lance
satchel: one ≡					Search f	for students and classes	Q	EN -
Mr. Gohil Account settings Set homework	Homework calendar					Dashboard / H	omework calendar	/ Personal
 Dashboard My classes 	Select a year	Select a type	▼ 50	elect a subject	Select a teache	r 🔹 Ali di	asses	•
Homework calendar	🛅 10 July - 16 July	\leftarrow \rightarrow					Homework	key 👻
🖾 Timetable	Monday 10 th Feb	Tuesday 11 th Feb	Wednesday 12 th Feb	Thursday 13 ^m Feb	Friday 14 th Feb	Saturday 15 th Feb	Sunday 16 th Feb	
 A My drive O Community resources 	10 10D/Hi1 History Mr R. Bicknell	9B/Va1 Visual Art Mrs V. Haslett	10 11D/Hi1 History Mr R. Bicknell	9P/Sc Science Mr J. Hill	9A/En English Ms C. Kelly			



Use MCAS to check up on your child's attendance and behaviour record

Speak to your child about their report. Perhaps revisit it a couple of times throughout the term



Tudor Grange Academy Solihull

Year 7 Progress Report – CA1

Attendance: 100% No of Lates to School: 0 Days Missed: 0 Reading SAS Score: 115



			Barriers to Learning			
Subject	Staff	Learning Habits	Behaviour	Equipment	Presentation of Work	Punctuality
English	Mr Myles	Always	*	~	~	*

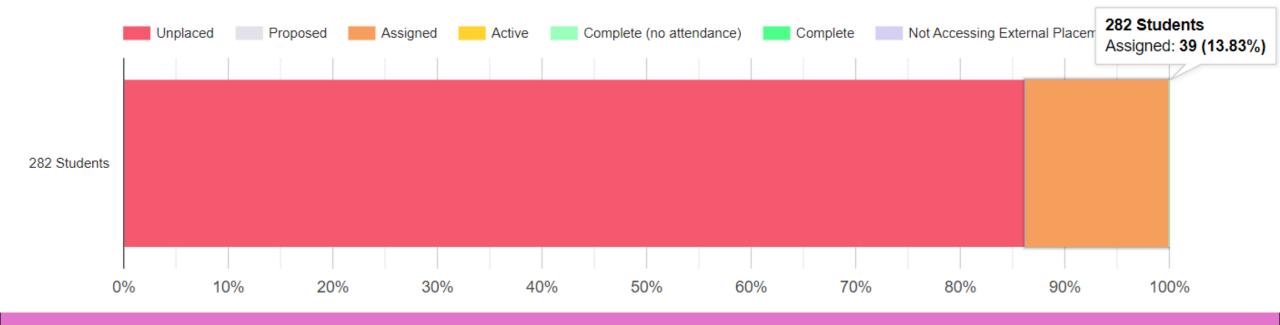


Let's talk about work experience...

Last Tuesday's picture:

Placement Breakdown

There are **0** students that have completed at least one work placement. The data used by this chart is based on unique students, not the number of placements they attended. The column marked "Complete (Insufficient Hours)" indicates that the confirmed attendance did not meet the minimum required hours.



changing education

Today's picture:

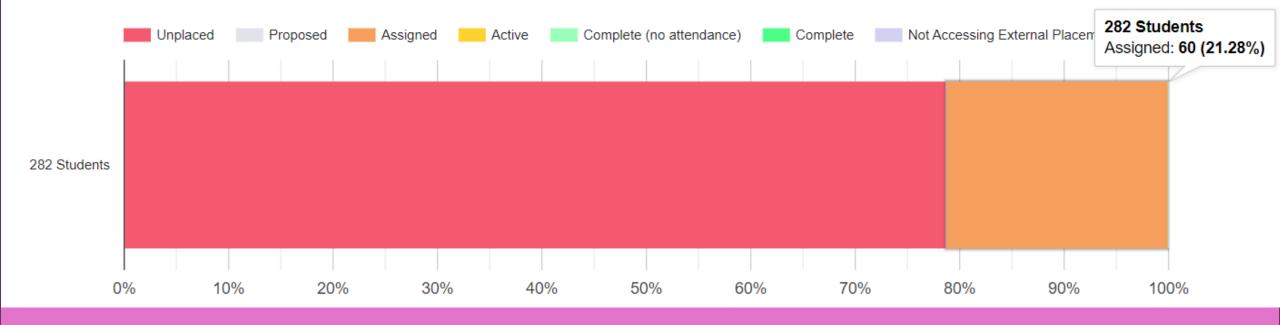


000

Ξ

Placement Breakdown

There are **0** students that have completed at least one work placement. The data used by this chart is based on unique students, not the number of placements they attended. The column marked "Complete (Insufficient Hours)" indicates that the confirmed attendance did not meet the minimum required hours.




Key Dates to Remember!



Your Work Experience will be: Monday 18th – Thursday 21st December 2023.

You must have found your placement by: Friday 27th October 2023 (October half term).

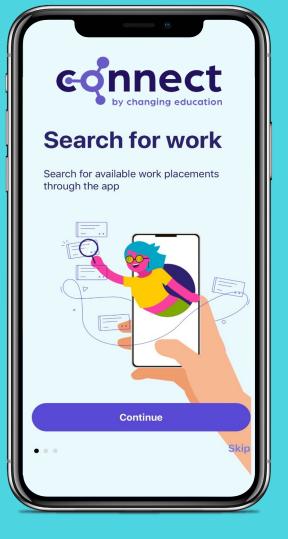




Work Experience Provider: Changing Education

Step 1: Log in to your Connect account



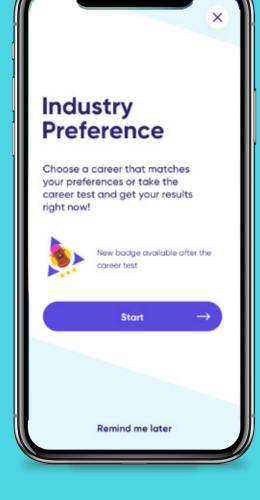


Log in to your school email and find your login information for Connect.

Then, either go to https://my.ceconnect.co.uk/ or type "Connect Placement Manager" into your app store and download the app.

Optional Step: Select Your Industry Preference





We prompt students to input their industry preferences to help school understand which career paths students are considering.

It is also helpful for you to log your industry preferences during the pre-placement phase to reflect back on post-placement to see if your preferences have changed or remained the same.

Optional Step: Skills Builder





Our new Skills Builder tool will allow you to develop and reflect on your skills as an individual.

This is a key part in preparing you for your work placement as this tool will give you building blocks to improve your listening, speaking, problem solving, team working and many more skills before your placement starts.

Step 2: Find your placement







How do I find a placement?

Local work experience opportunities are right on your doorstep





Tips for finding a placement

Do your research Research, using the internet and local papers for employers based nearby.

Don't be shy!

Email, telephone and visit employers in person to make an enquiry. Stand out by researching the company and find the name of the key person to ask for.

Word of mouth Talk to friends, parents/carers, other family members and ask if they can helpout or support. Everyone knows someone!

Tips for finding a placement

Network

Active network in person or by using online social media sites, including Twitter and LinkedIn, to follow companies and post about looking for work experience.

Register

Register on volunteer, apprenticeship and job websites to search for companies and contact details.

Ask your teachers Talk to your school staff and ask them if they can think of anyone they

might know.



Careers & Pathways

Where can you go for help, support and advice?



Careers library

× Careers favourited

Search by keyword

Search for careers using a keyword

Engineer

Go >

Subjects library

× Subjects favourited

Search by school subjects

Search for careers using the subjects you're studying at school that you like the most

Mathematics	×
Biology	×
Health, Social and Community Care	×
Go 🗲	

Where can you go for help, support and advice?



Careers & Pathways

National Careers Service

Explore by job category

Administration Animal care Beauty and wellbeing Business and finance Computing, technology and digital Construction and trades Creative and media Delivery and storage Emergency and uniform services Engineering and maintenance Environment and land Government services Healthcare Home services Hospitality and food Law and legal Managerial Manufacturing Retail and sales Science and research Social care Sports and leisure Teaching and education Transport Travel and tourism



Support

Where can you go for help, support and advice?

Staff at School

- Tutors/RSHE teachers
 - College Leaders - CIC's
- Miss Lowry (Careers Leader)
 Mrs Cunningham (Careers Advisor)



B91 3PD Dear Sir/Madam

Tudor Grange Academy Solihul Dingle Lane West Midlands **B91 3PD**

Support

Letter/email template

This was launched to students in an assembly this week, and we have attached the assembly slides to this email for reference. This PowerPoint includes more detailed information regarding the expectations and next steps so we would ok through these slides with your son/daughter. We will also be sharing template letters/emails for when making contact with organisations; these will be shared on Show My Homework shortly.

of you as the parent/carer, voluntary and unpaid. To provide your consent for this, please complete this short form.

themselves for their placement and reflect upon the development of their skills.

To provide this opportunity to the students we are working alongside Changing Education (https://changingeducation.co.uk/). The Changing Education Team will carry out the required health and safety checks ensuring a safe environment is provided to the students. Once your child has found their placement, they need to input the placement details into Changing Education's "ConnectED" app or online portal. The login information for both of these have been sent to your child's school email address. This can be accessed through Microsoft 365, using their school email (e.g. 20BloggsJ@solihull.tgacademy.org.uk) and their school password. This will allow the Academy to verify the placement provider so that Changing Education can begin supporting employers with the risk assessment process. Students are also encouraged to engage with numerous essential pre-placement resources via the app to ready

r to allow Changing Education to complete the necessary checks, we ask that placements are arranged and uploaded to the ConnectED app by October half term. Failure to meet this deadline may result in your son/daughter unable to participate in work experience. We invite all students to access this work experience opportunity. If you want your child to complete work experience, please indicate this on the consent form.

acknowledge that this might push some of our students out of their comfort zone, but we hope they are able to see the benefits of this opportunity and. We look forward to supporting them through their work experience journey and hearing all about it afterwards. If you have any queries about the programme, please do not hesitate to contact the Academy.

PLEASE COMPLETE THE CONSENT FORM LINKED ABOVE BY WEDNESDAY 19TH JULY 2023

Tudor Grange Academy Solihull is passionate in necessary to prepare them for the world of w

changing education

July 20 Dear Plunt/Care Vear N Work professional 18 Sarry to prepare them for the work of the Summer Sarry to prepare them for the work of the Sarry to prepare them for the work of the Sarry to prepare them for the work of the Sarry to prepare them for the work of the Sarry to prepare them for the work of the Sarry to prepare them for the work of the Sarry to prepare them for the work of the Sarry to prepare them for the work of the Sarry to prepare them for the work of the Sarry to prepare them for the work of the Sarry to prepare them for the work of the Sarry to prepare them for the work of the Sarry to prepare them for the work of the Sarry to prepare them for the work of the Sarry to prepare the sort of the sort of the Sarry to prepare the sort of the sort of the Sarry to prepare the sort of the sort of the Sarry to prepare the sort of the sort of the Sarry to prepare the sort of the sort of the sort of the Sarry to prepare the sort of the sort of the sort of the Sarry to prepare the sort of the sort of the sort of the sort of the Sarry to prepare the sort of the s ents are equipped with the skills and understanding of work experience. A work experience place necessary to prepare them for the world f work that follows education and so we are excited to announce the return begin to appreciate the demands that will of work experience for Year 10 students. A work experience placement gives young people a taste of 'The World of education. Work' so that they may begin to appreciate the demands that will be made upon them when they enter employment,

changing

ednnect

opportunities to develop their employability skills and gain first-hand experience that will help them stand out in Post- During the week of 18th - 21st December 2023, our students are invited to 16 and Post-18 applications and to future potential employers. During the week of 18th - 21st December 2023, your child is invited to participate in a work experience placement. This letter hopes to introduce you to the work experience. Each student will be expected to arrange their placement and work the regular working hours of your firm/organisation

programme and provide information to enable you to support your son/daughter in arranging their placement. More for the duration of the placement, unless prohibited by the constraint of a previously agreed appointment (medical etc.) information will be shared at the Y10 Parent Information Evening in October 2023, but it is hoped that students utilise or genuine illness. The placement the student arranges for themselves will need to be subject to the consent of parent/carers, voluntary and unpaid. the Summer holidays to begin their research and start making enquiries.

We are fully committed to supporting your child through this programme but, equally, their commitment is essential. To ensure the necessary checks are completed we are working alongside Changing Education Each student will be expected to attempt to arrange their placement and work the regular working hours of the firm or (https://changingeducation.co.uk/), who will be in touch once the student has informed us of their placement with you. organisation for the duration of the placement, unless prohibited by the constraint of a previously agreed appointment. They will ensure that you have the relevant risk assessment processes and employer liability insurance in place for a

(medical etc.) or genuine illness. The placement your child arranges for themselves will need to be subject to the consent work experience placement.

If you have any queries about this opportur

eonnect

Y9 Launch PPT YEAR 9 ASSEMBLY Tuesday 11th July 2023

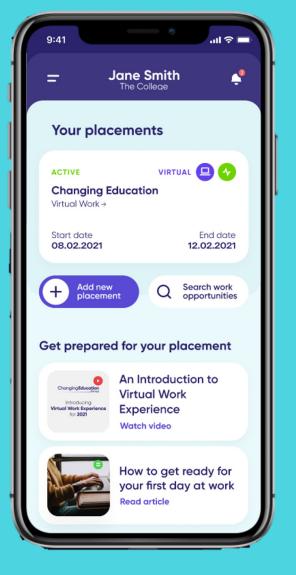
Tudor Grange Academy



What do I do once I have found my placement?

Step 3: Input your placement



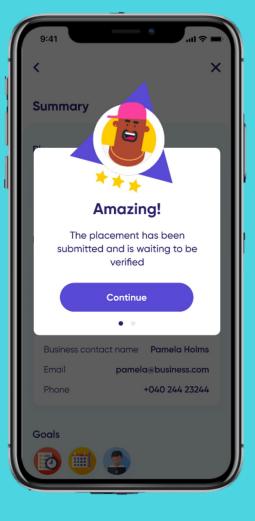


Once you have found your placement, you will need to input the employer details into your Connect account so that we can help the employer complete the risk assessment process.

You will need to input your placement by October half term.

Step 4: Placement Verification





The teacher or staff member in charge of work experience (Miss Lowry) will then verify or deny your placement based on whether or not they are satisfied with your chosen employer and their details.

If your placement is denied, there will be a comment from Miss Lowry telling you why your placement is not suitable to go ahead.



Sharing Dates/ Information






Next Steps


In summary...

-) Log in to the website/ download the app.
- 2) Complete research. Identify potential organisations and make contact.
- 3) Confirm a placement.
- 4) Submit placement information to your Connect account.
- 5) Check your parents/carers have given consent (MS Form on letter).



TEAM







Feedback

Year 10 Parent Information Evening - Tuesday 3rd October 2023 -Feedback Form



